

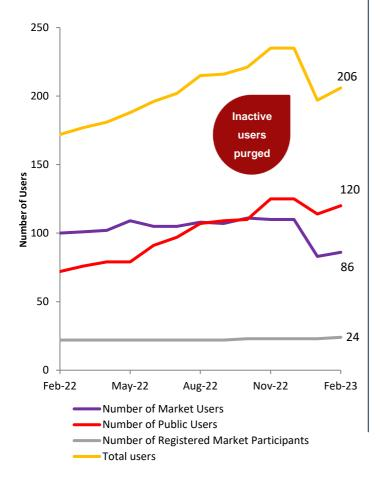
The key activities were performed by the FTR manager in accordance with the specific requirements in the FTR Manager Service Provider Agreement (the 'SPA') and the Allocation Plan 2018

Key Events

- Nova Energy Limited (TODD) registered for trading FTRs in February 2023.
- A national state of emergency declared as cyclone Gabrielle hits parts of the North Island, leaving a path of destruction.

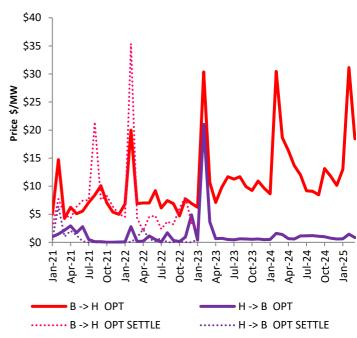
1. FTR Participants

The graph below indicates the number of Market Participants and the number of unique users in the participant organisations in the last 12 months.



1.1. Latest Clearing and Settlement Prices at

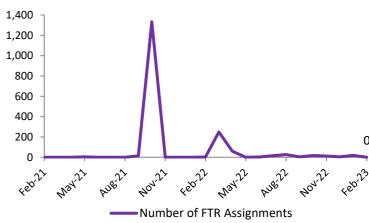
BEN<>HAY | 2021-> 2024



2. FTR Assignments

2.1. Assignments Traded

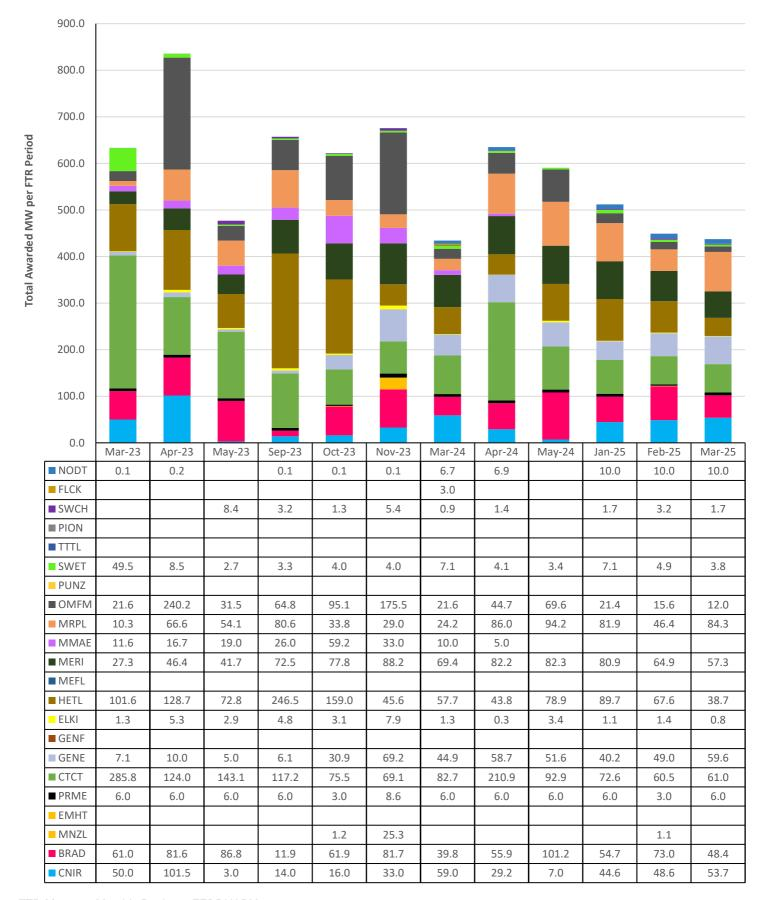
The graph below indicates the number of assignment trades over the last 24-month period.





3. FTR Auction Results

There were 112 FTR products available in FEBRUARY 2023. These were a combination of the OTA, WKM, RDF, HAY, KIK, ISL, BEN & INV hubs (obligation and optional products). These FTR products were awarded as indicated below. A detailed summary of every awarded FTR can be found on the FTR register (www.ftr.co.nz/register).

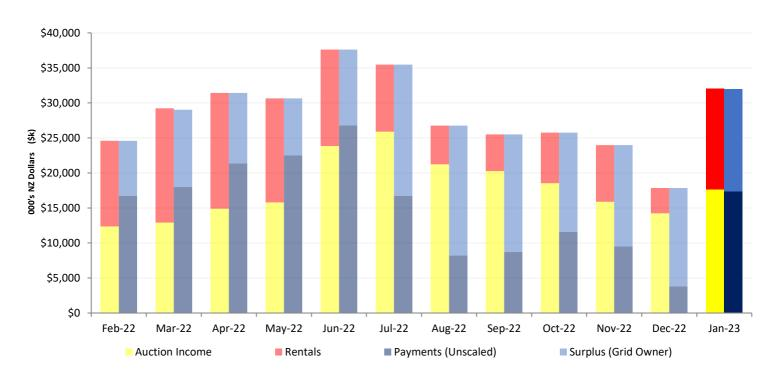




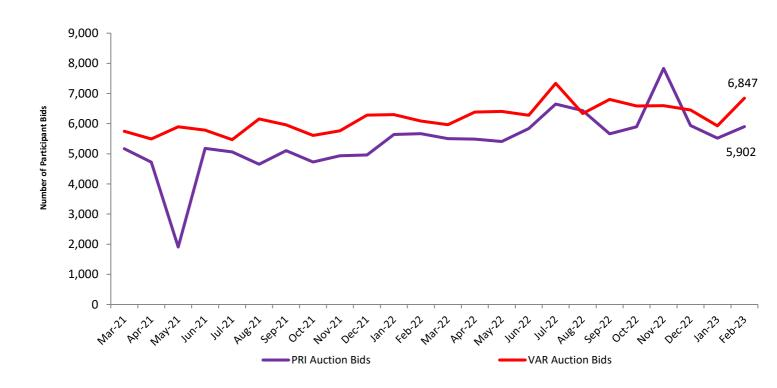
3.1. Revenue Adequacy | Previous 12 months

Period	Feb-22	Mar-22	Apr-22	May-22	Jun-22	Jul-22	Aug-22	Sep-22	Oct-22	Nov-22	Dec-22	Jan-23
Revenue Adequate	YES											
Adequacy Factor	1.47	1.61	1.47	1.36	1.40	2.12	3.26	2.93	2.22	2.52	4.69	1.84
12 Month Average	100%	100%	100%	100%	100%	100%	100%	100%	100%	100%	100%	100%

3.2. FTR Monthly Account | Previous 12 Months



3.3. Bids per Auction | Previous 24 Months





4. Service Provider Performance

4.1. EMS FTR Manager Performance

Allocation System Performance	Metric	Status
All sampled transactions must have a response time of less than 30 seconds	Achieved - Average 5:34 seconds <u>over the internet</u>	√
Number of transactions with response time greater than 30 seconds	0	\checkmark
99% of all sampled transactions must have a response time of less than 4 seconds	96.3% (caused by .xml Register download and new GA sample rate)	
95% of all sampled transactions must have a response time of less than 2 seconds	87.9% (caused by .xml Register download and new GA sample rate)	
The System must upload any one bid portfolio in less than 30 seconds	Achieved	\checkmark
System Availability (must not be unavailable for >90 mins per month)	100%	\checkmark
Average concurrent (simultaneous) sessions across month:	0.0329	\checkmark
Max (non-concurrent) sessions in a single hour	13	\checkmark
Record number and details of service provider breaches	0	\checkmark
Record number and details of participant breaches	0	\checkmark
System back-up requirements met (daily by 07:30)	Achieved	\checkmark
Successful System DR test within the previous 6 months	Latest test – November 2022	\checkmark
End-user helpdesk query count	29	

4.2. Browser Access for FEBRUARY 2023

