

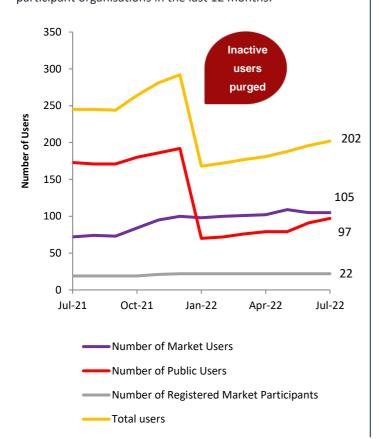
The key activities were performed by the FTR manager in accordance with the specific requirements in the FTR Manager Service Provider Agreement (the 'SPA') and the Allocation Plan 2018

Key Events

- Scheduled out of hours outage on 25th July 5-7pm as part of a hardware migration project
- FTRM responded to the EA FTR Market review consultation paper.

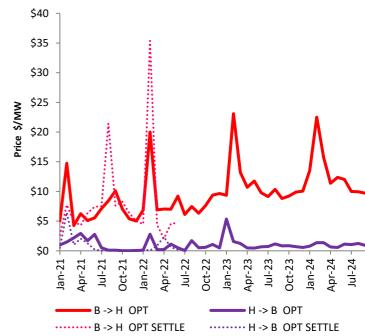
1. FTR Participants

The graph below indicates the number of Market Participants and the number of unique users in the participant organisations in the last 12 months.



1.1. Latest Clearing and Settlement Prices at

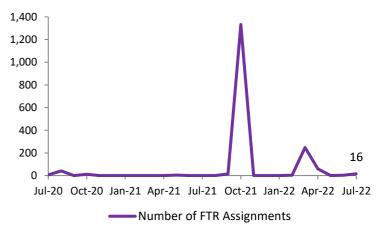
BEN<>HAY | 2021-> 2024



2. FTR Assignments

2.1. Assignments Traded

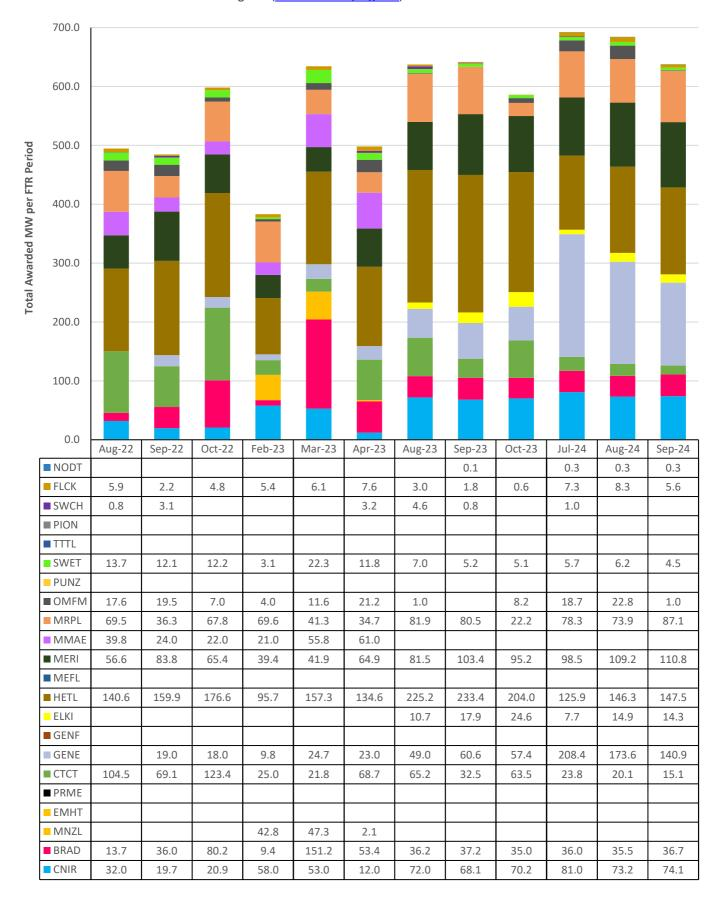
The graph below indicates the number of assignment trades over the last 24-month period.





3. FTR Auction Results

There were 112 FTR products available in July 2022. These were a combination of the OTA, WKM, RDF, HAY, KIK, ISL, BEN & INV hubs (obligation and optional products). These FTR products were awarded as indicated below. A detailed summary of every awarded FTR can be found on the FTR register (www.ftr.co.nz/register).

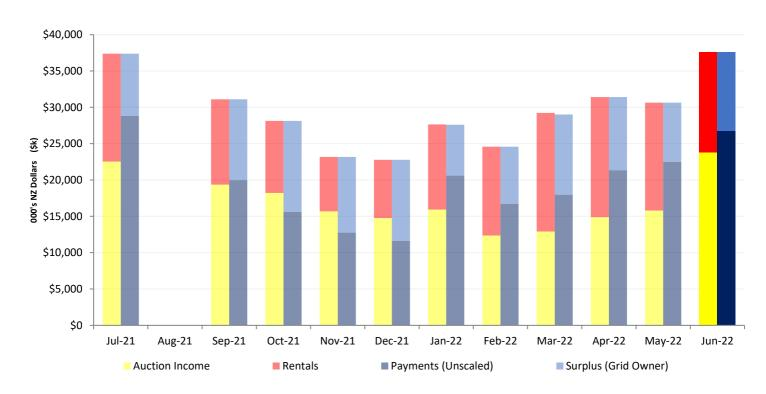




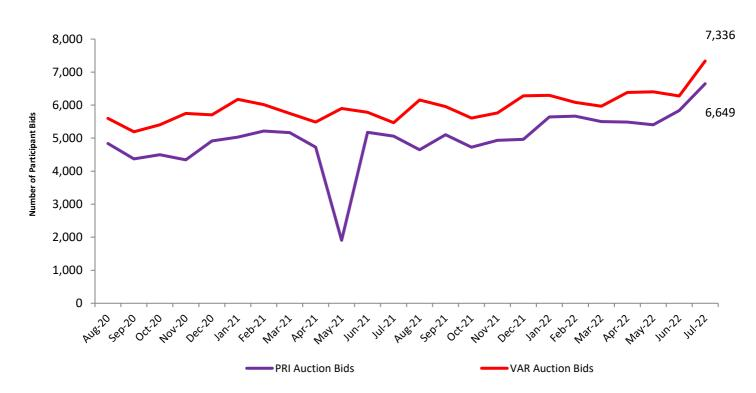
3.1. Revenue Adequacy | Previous 12 months

Period	Jul-21	Aug-21	Sep-21	Oct-21	Nov-21	Dec-21	Jan-22	Feb-22	Mar-22	Apr-22	May-22	Jun-22
Revenue	YES	-	YES									
Adequate												1159
Adequacy	1.3	-	1.56	1.8	1.82	1.96	1.34	1.47	1.61	1.47	1.36	1.4
Factor												
12 Month	100%	-	100%	100%	100%	100%	100%	100%	100%	100%	100%	100%
Average												100%

3.2. FTR Monthly Account | Previous 12 Months



3.3. Bids per Auction | Previous 24 Months





4. Service Provider Performance

4.1. EMS FTR Manager Performance

Allocation System Performance	Metric	Status
All sampled transactions must have a response time of less than 30 seconds	Achieved - Average 3:56 seconds <u>over the internet</u>	✓
Number of transactions with response time greater than 30 seconds	0	\checkmark
99% of all sampled transactions must have a response time of less than 4 seconds	94.3% (caused by .xml Register download and new GA sample rate)	
95% of all sampled transactions must have a response time of less than 2 seconds	85.5% (caused by .xml Register download and new GA sample rate)	
The System must upload any one bid portfolio in less than 30 seconds	Achieved	\checkmark
System Availability (must not be unavailable for >90 mins per month)	100%	\checkmark
Average concurrent (simultaneous) sessions across month:	0.0287	\checkmark
Max (non-concurrent) sessions in a single hour	11	\checkmark
Record number and details of service provider breaches	0	\checkmark
Record number and details of participant breaches	0	\checkmark
System back-up requirements met (daily by 07:30)	Achieved	\checkmark
Successful System DR test within the previous 6 months	Latest test – June 2022	\checkmark
End-user helpdesk query count	15	

4.2. Covid ORANGE Framework Update

EMS is operating under the Transpower COVID-19 (Omicron) Protection Framework (Traffic Lights) Response Plan. Vaccination against COVID-19 is strongly encouraged for all staff, contract staff or visitors to enter the Transpower premises. Staff who choose not to be fully vaccinated must participate in a regular testing programme in order to work onsite. A protocol has been developed for the situation that someone tests positive for COVID-19 who has visited or worked in a Transpower office.

Under the current orange traffic light setting staff are encouraged to return to the office. EMS has back-up staff cross-trained on our systems and services, to ensure we can continue to deliver our services if staff are unwell.

EMS is comfortable with the operational risk of the EMS FTR Manager services under the existing Transpower policies and protocols put in place. This extends to our support partners, including Resource Innovations who have been effectively managing this Covid risk in USA with no issues and small impact on their development and support for our application.

4.3. Browser Access for JULY 2022

